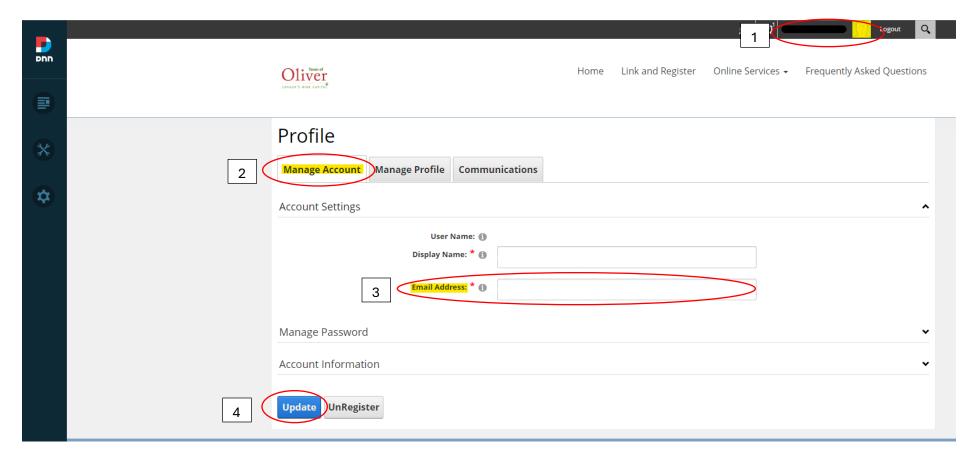
To edit the existing account, sign in to online services then follow the steps below:

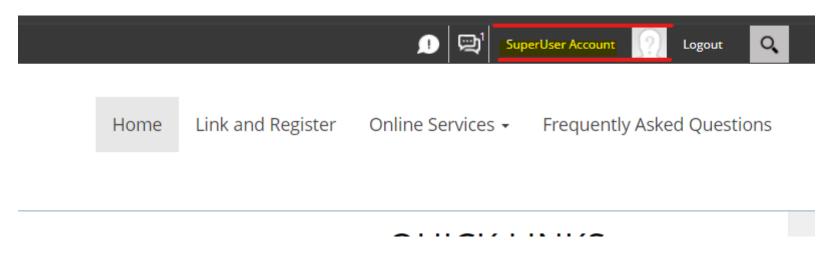
- 1. Click on your profile at the top right
- 2. Click "manage account"
- 3. Edit the email address
- 4. Click "update"



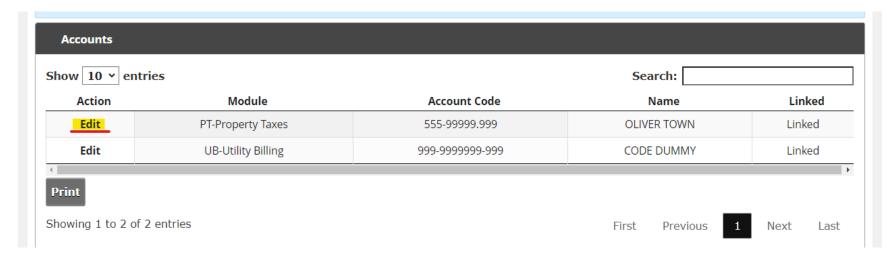
To edit email preferences:

If you want to edit your email preferences, I've included instructions below.

Just sign in and go to your profile (top right):



then click on edit beside your property tax account:



Scroll down, then you can choose the PDF option below, but you will have to go through the verification process again (enter email, click send verification email, retrieve code from email and enter in the "verification code" box):

Edit PT Account				
Enter your Property Tax		7		
Jurisdiction:	555-TOWN OF OLIVER ▼			
Roll:				
Access Code / Pin:				
Please Notify me by Email that my Property Tax Notice is Ready:		0	\checkmark	
I will View my Property Tax Notice Online:		0	0	
Attach a PDF Copy of the Property Tax Notice to the Email:		0	•	
	Email Address:	0		Send Verification Email
	Verification Code	0		

Once you have completed the verification process, click save.